MOBILE SHELVING AND MINI-RACKING



INDEX	PAGE(S)
Mobile Shelving and Mini-Racking	126
Preconfigured Models	. 127-128
Components	129

MOBILE SHELVING AND MINI-RACKING

Mobile storage allows you to complete your tasks quickly and effectively while keeping equipment close at hand.

Our heavy-duty base has been specially designed so you can easily and safely move a load of up to 1,000lb. per unit!

By adding a mobile base to your shelving or Mini-Racking, you can:

- Clear the floor area to facilitate cleaning under shelving
- Quickly reconfigure your department •
- Move parts closer to workstations


You can also add accessories, such as handles to help with moving units, or protective plastic bumpers to prevent damage from impacts.





PRECONFIGURED MODELS – MOBILE SHELVING





MOBILE SHELVING

HERE ARE SOME OF OUR MOST POPULAR PRECONFIGURED MODELS OF MOBILE SPIDER® SHELVING UNITS

- The preconfigured models in this section include a mobile base for Spider[®] Shelving and four 4" casters, including two swivel casters with total-lock brakes and two rigid casters
- To calculate the actual width of the base, add 3^{3}_{16} " to the nominal width
- To calculate the actual depth of the base, add ³/₄" to the nominal depth
- The preconfigured models in this section include open shelving uprights, braces and BOX shelves
- Load capacity: 1,000lb. per base
- All preconfigured models are quick and easy to assemble and can be disassembled when not in use

=	SIONS		NUMBER OF SHELVES
D	Н	ACTUAL H	6
18"	63"	68 ¹ /4"	S4001M
24"	63"	68 ¹ / ₄ "	S4002M
24	75"	80 ¹ / ₄ "	S4003M
18"	63"	68 ¹ / ₄ "	S4004M
24"	63"	68 ¹ / ₄ "	S4005M
24	75"	80 ¹ / ₄ "	S4006M
18"	63"	68 ¹ / ₄ "	S4007M
24"	63"	68 ¹ / ₄ "	S4008M
24 -	75"	80 ¹ / ₄ "	S4009M
	18" 24" 18" 24"	$ \begin{array}{cccccccccccccccccccccccccccccccccccc$	$ \begin{array}{c ccccccccccccccccccccccccccccccccccc$

NOTES: For a side-to-side double shelving unit, see SH99 Mobile Base for Mini-Racking, <u>see page 129</u>. Not compatible with drawers or roll-out shelves in shelving and SH41, SH43, SH91 and SH93 doors.



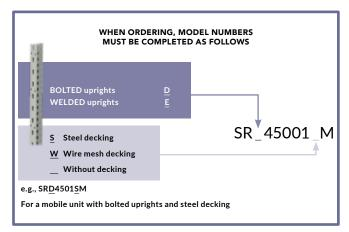


PRECONFIGURED MODELS – MOBILE MINI-RACKING

MOBILE MINI-RACKING

HERE ARE SOME OF OUR MOST POPULAR PRECONFIGURED MODELS OF MOBILE MINI-RACKING UNITS

- Can be ordered with steel decking, wire mesh decking or without decking
- The preconfigured models in this section include a mobile base for Mini-Racking and four 4" casters, including two swivel casters with total-lock brakes and two rigid casters
- Models with a 30"D base or deeper include a mobile Mini-Racking handle
- 36"W to 72"W models include medium duty-beams, whereas 96"W models include heavy-duty beams
- To calculate the actual width of the base, add 3³/₁₆" to the nominal width
- To calculate the actual depth of the base, add ³/₄" to the nominal depth
- Load capacity: 1,000lb. per base
- All preconfigured models are quick and easy to assemble and can be disassembled when not in use





FOR WOOD DECKING

- STEEL
- To order a unit with steel decking, add <u>S</u> to the product number

WIRE MESH

- To order a unit with wire mesh decking, add \underline{W} to the product number
- Not compatible with 18"D units

	DIMEN	ISIONS		NO. OF DECKING LEVELS
W	D	н	ACTUAL H	4
	18"	63"	68¼"	SR_4501_M
36" 24" -	63"	68¼"	SR_4502_M	
	24	75"	80¼"	SR_4503_M
	18"	63"	68¼"	SR_4504_M
42"	24"	63"	68¼"	SR_4505_M
	24"	75"	80¼"	SR_4506_M
	18"	63"	68¼"	SR_4507_M
48"	24"	63"	68¼"	SR_4508_M
	24"	75"	80¼"	SR_4509_M
	24"	63"	68¼"	SR_4510_M
	24	75"	80¼"	SR_4511_M
-	30"	63"	68¼"	SR_4512_M
(0"	30"	75"	80¼"	SR_4513_M
60"		63"	68¼"	SR_4514_M
	36"	75"	80¼"	SR_4515_M
	48"	63"	68¼"	SR_4516_M
	40	75"	80¼"	SR_4517_M
	24"	63"	68¼"	SR_4518_M
	24"	75"	80¼"	SR_4519_M
	30"	63"	68¼"	SR_4520_M
	30"	75"	80¼"	SR_4521_M
66"	0.("	63"	68¼"	SR_4522_M
	36"	75"	80¼"	SR_4523_M
-	40"	63"	68¼"	SR_4524_M
	48"	75"	80¼"	SR_4525_M

NOTE: Handles are not included with 18"D and 24"D models.

• To order a unit without decking (e.g., for use with wood decking), leave the product number as is

	DIMEN	ISIONS		NO. OF DECKING LEVELS
w	D	Н	ACTUAL H	4
0.4"	63"	68¼"	SR_4526_M	
	24"	75"	80¼"	SR_4527_M
	0.0"	63"	68¼"	SR_4528_M
72"	30"	75"	80¼"	SR_4529_M
72"	36"	63"	68¼"	SR_4530_M
	30	75"	80¼"	SR_4531_M
	40"	63"	68¼"	SR_4532_M
	48"	75"	80¼"	SR_4533_M
	0.4"	63"	68¼"	SR_4534_M
	24"	75"	80¼"	SR_4535_M
		63"	68¼"	SR_4536_M
0.("	30"	75"	80¼"	SR_4537_M
96"	2/"	63"	68¼"	SR_4538_M
	36"	75"	80¼"	SR_4539_M
	40"	63"	68¼"	SR_4540_M
	48"	75"	801/4"	SR 4541 M



OMPONENTS - MOBILITY

a Rousseau Mini-Racking unit

(sold separately)

mobile base width:

Compatible with 4" and 6" casters

Compatible with 24"D, 30"D, 36"D and

96"W; and 63"H and 75"H Mini-Racking

48"D; 48"W, 60"W, 66"W, 72"W and

MOBILITY

MOBILE BASE FOR SPIDER® SHELVING

Does not include casters, handles or bumpers. They must be ordered separately

- SH99
- · Required for installing casters under a Rousseau Spider[®] Shelving unit
- Compatible with 4" and 6" casters (sold separately)
- The shelving unit must have exactly the same dimensions as the base
- For a side-to-side double shelving unit, see SH99 Mobile Base for Mini-Racking
- Compatible with 18"D and 24"D, and 36"W, 42"W and 48"W shelving
- The 18"D base is compatible with 63"H shelving and under
- The 24"D base is compatible with 75"H shelving and under
- Load capacity: 1,000lb. per base
- To order: Complete the product number with the depth required: 18" or 24"

PRODUCT NO.	WIDTH	ACTUAL WIDTH
SH99-36	36"	39¾6"
SH99-42	42"	45¾6"
SH99-48	48"	51¾16"

NOTES: With SB81 casters, total height = $5\frac{1}{4}$: With SB84 casters, total height = $7\frac{5}{8}$. Not compatible with back-to-back shelving configurations. Not compatible with drawers or roll-out shelves in shelving and SH41, SH43, SH91 and SH93 doors.

4" CASTERS

- · Sold in pairs
- Three types of casters available: rigid, swivel and swivel with total-lock brake (on wheel and swivel)
- Load capacity: 440lb. per caster
- Total height: 5¹/₈"
- Dark gray, non-marking polyurethane tread. Superior industrial quality
- Installs under a mobile base for shelving or Mini-Racking, one caster under each post

PRODUCT NO.	CASTER TYPE
SB81-01	Rigid
SB81-02	Swivel
SB81-03	Swivel with total-lock brake

HANDLES FOR MOBILE SHELVING AND MINI-RACKING



- Recommended for shelving or Mini-
- Racking units 30"D or deeper The handles install on the sides of the shelving or Mini-Racking units and must be installed horizontally
- To order: Complete the product number with the depth required: 18", 24", 30", 36" or 48"

PRODUCT NO. SH97-__01

MOBILE BASE FOR MINI-RACKING



Does not include casters, handles or bumpers. They must be ordered separately.

- Load capacity: 1,000lb. per base •
- To order: Complete the product number with the depth required: 24", 30", 36" or 48"

PRODUCT NO.	WIDTH	ACTUAL WIDTH
SH99-48	48"	51¾6"
SH99-60	60"	63¾16"
SH99-66	66"	69¾6"
SH99-72	72"	75¾16"
SH99-96	96"	99¾6"

NOTES: With SB81 casters, total height = 51/4"; With SB84 casters, total height = 75/8". Not compatible with back-to-back shelving configurations.

- Sold in pairs
- Three types of casters available: rigid, swivel and swivel with total-lock brake (on wheel and swivel)
- Load capacity: 1100lb. per caster
- Total height: 7½" •
- Dark gray, ultra-quiet polyurethane tread. Superior industrial quality
- Installs under a mobile base for shelving or Mini-Racking, one caster under each post

PRODUCT NO.	CASTER TYPE
SB84-01	Rigid
SB84-02	Swivel
SB84-03	Swivel with total-lock brake

BUMPERS FOR MOBILE SHELVING AND MINI-RACKING

- Sold in kits of four
- Made of high-density plastic
- Color: gray
- Installs on all four corners of the base for protection from impacts

PRODUCT NO.

SH98-01

Can support a side-by-side double shelving unit or Mini-Racking unit depending on the 48"W (not compatible) 60"W (30"W unit + 30"W unit) 66"W (not compatible) 72"W (36"W unit + 36"W unit) 96"W (48"W unit + 48"W unit) • With double shelving or Mini-Racking

SH99


- units, order an extra pair of rigid casters for the middle (under the adjoining posts)

- **SB81**





- **SB84**



SH97





